

JAFZA eSERVICES Offshore Amend MOA User's Manual

Copyright Information

Copyright © 2009 by Dubai Trade. All rights reserved This document and all associated attachments mentioned therein are the intellectual property of Dubai Trade. This document shall be used only by persons authorized by DUBAI TRADE, for the purpose of carrying out their obligations under a specific contract with DUBAI TRADE. Unauthorized copying, printing, disclosure to third party and transmission of this document to any other destination by any media will constitute an unlawful act, attracting appropriate legal actions.

Control Document Notification

This is a controlled document. Unauthorized access, copying, replication and usage for a purpose other than for which this is intended are prohibited. This document is being maintained on electronic media. Any hard copies of it are uncontrolled and may not be the latest version. Ascertain the latest version available with DUBAI TRADE.



DOCUMENT DETAILS

Document Information

Document Name	Offshore Amend MOA	
Project Name	JAFZA eService Manuals	
Business Unit	JAFZA	
Author(s)	DT Training Dept.	
Last Updated Date	01 st Feb, 2022	
Current Version	2.0	

Revision History

Version	Date	Author	Designation	Description of change

Approval History

Version	Date	Name	Designation	Comments

Distribution


Version	Location

Offshore Amend MOA

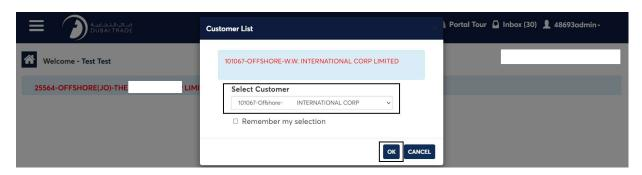
This service is to request for amendment of Company Memorandum and Article of Association for an Offshore Company.

Navigation:

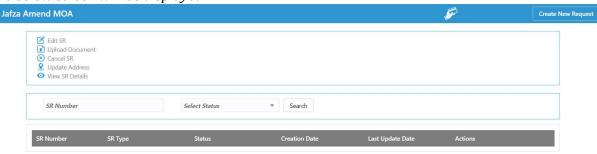
- 1. Login to **Dubai Trade**
- 2. Go to $\boldsymbol{Registration}$ from the menu on the left
- 3. Then Go to Offshore Amend MOA



4. Select the **Offshore Company** from the Drop down List then click **OK**

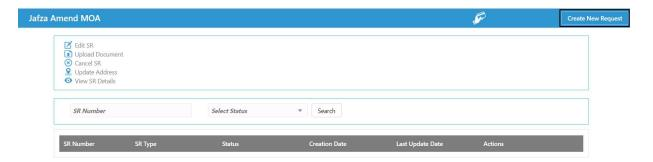


The below screen will be displayed.

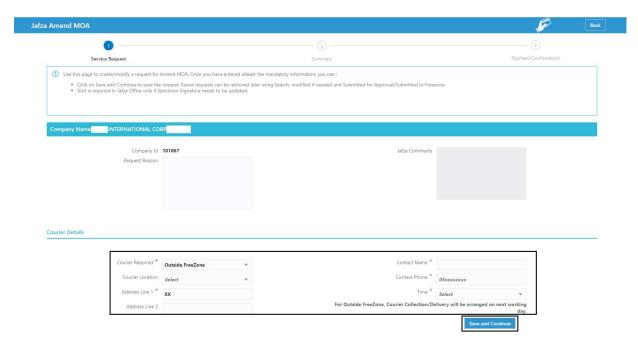


5. Click Create New Request

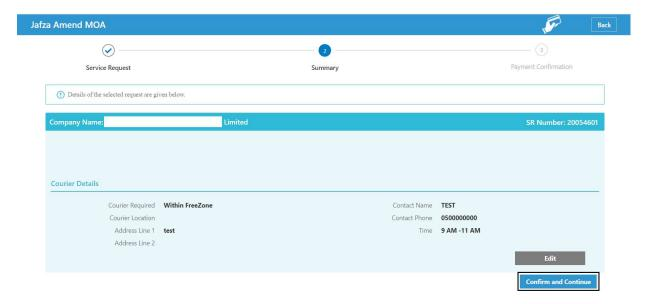
Offshore Amend MOA



6. Enter the details, Courier details and click Save and Continue

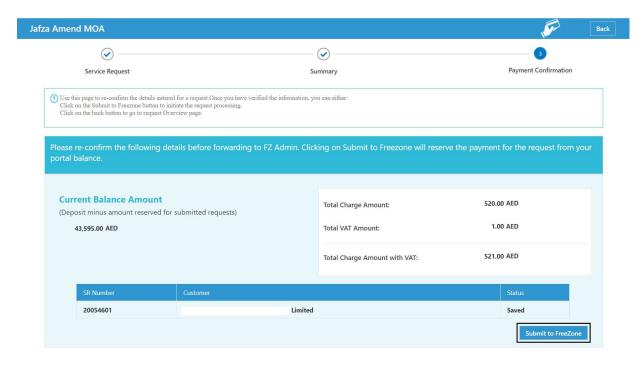


7. Review the details and click **Confirm and Continue**



8. Click Submit to FreeZone

Offshore Amend MOA



The below confirmation will be displayed

