

JAFZA eSERVICES Service Provider – DEWA Services User's Manual

Copyright Information

Copyright © 2009 by Dubai Trade. All rights reserved This document and all associated attachments mentioned therein are the intellectual property of Dubai Trade. This document shall be used only by persons authorized by DUBAI TRADE, for the purpose of carrying out their obligations under a specific contract with DUBAI TRADE. Unauthorized copying, printing, disclosure to third party and transmission of this document to any other destination by any media will constitute an unlawful act, attracting appropriate legal actions.

Control Document Notification

This is a controlled document. Unauthorized access, copying, replication and usage for a purpose other than for which this is intended are prohibited. This document is being maintained on electronic media. Any hard copies of it are uncontrolled and may not be the latest version. Ascertain the latest version available with DUBAI TRADE.



DOCUMENT DETAILS

Document Information

Document Name	Service Provider – DEWA Services		
Project Name	JAFZA eService Manuals		
Business Unit	JAFZA		
Author(s)	DT Training Dept.		
Last Updated Date	12 th Aug, 2021		
Current Version	2.0		

Revision History

Version	Date	Author	Designation	Description of change

Approval History

Version	Date	Name	Designation	Comments

Distribution


Version	Location

Service Provider - DEWA Services

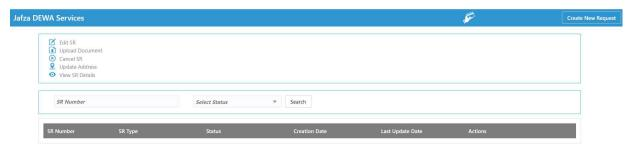
This service is to request for letters / No Objection Certificates to apply for new DEWA connection for the companies which have warehouse facility registered with JAFZA.

Navigation:

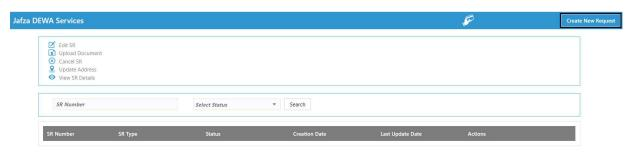
- 1. Login to **Dubai Trade**
- 2. Go to **Service Provider** from the menu on the left
- 3. Then Go to Apply for DEWA Services Approval



4. The below screen will be displayed where you can View or Search for SR.

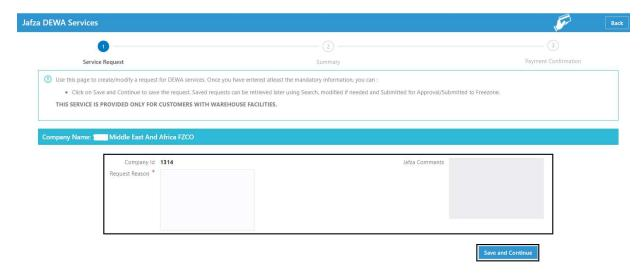


5. Click Create New Request

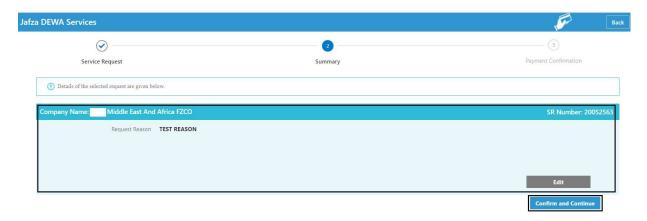


6. Enter the details and click Save and Continue

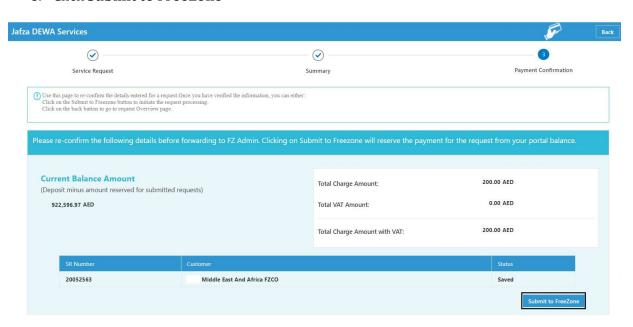
Service Provider - DEWA Services



7. Review the details and click **Confirm and Continue**



8. Click Submit to FreeZone



Service Provider – DEWA Services

The below confirmation will be displayed

