

# JAFZA eSERVICES Service Provider – CIC Amend User's Manual

#### Copyright Information

Copyright © 2009 by Dubai Trade. All rights reserved This document and all associated attachments mentioned therein are the intellectual property of Dubai Trade. This document shall be used only by persons authorized by DUBAI TRADE, for the purpose of carrying out their obligations under a specific contract with DUBAI TRADE. Unauthorized copying, printing, disclosure to third party and transmission of this document to any other destination by any media will constitute an unlawful act, attracting appropriate legal actions.

#### Control Document Notification

This is a controlled document. Unauthorized access, copying, replication and usage for a purpose other than for which this is intended are prohibited. This document is being maintained on electronic media. Any hard copies of it are uncontrolled and may not be the latest version. Ascertain the latest version available with DUBAI TRADE.



## **DOCUMENT DETAILS**

## **Document Information**

Document Name	Service Provider – CIC Amend		
Project Name	JAFZA eService Manuals		
Business Unit	JAFZA		
Author(s)	DT Training Dept.		
Last Updated Date	22 <sup>nd</sup> Dec, 2021		
Current Version	1.0		

# **Revision History**

Version	Date	Author	Designation	Description of change

# **Approval History**

Version	Date	Name	Designation	Comments

## Distribution


Version	Location

### Service Provider - CIC Amend

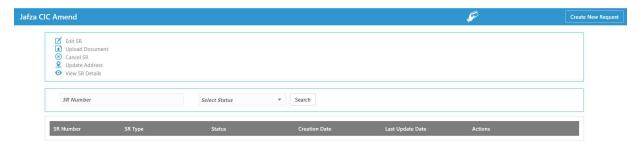
This service is to request for amendment of Computer Immigration Card of the company registered with JAFZA. Validity of the Card is 1 Year and must be renewed yearly from Renew CIC service. Valid Computer Immigration Card is required to apply for any application with immigration.

#### **Navigation:**

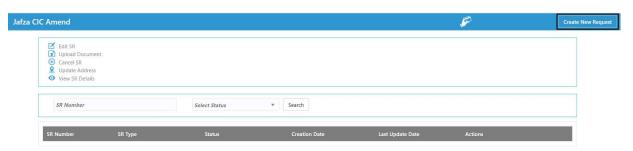
- 1. Login to **Dubai Trade**
- 2. Go to **Service Provider** from the menu on the left
- 3. Then Go to CIC Amend



4. The below screen will be displayed where you can **View** or **Search for SR**.

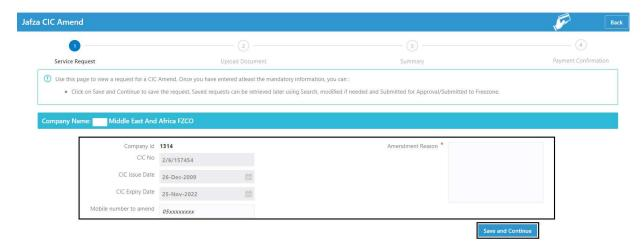


5. Click Create New Request

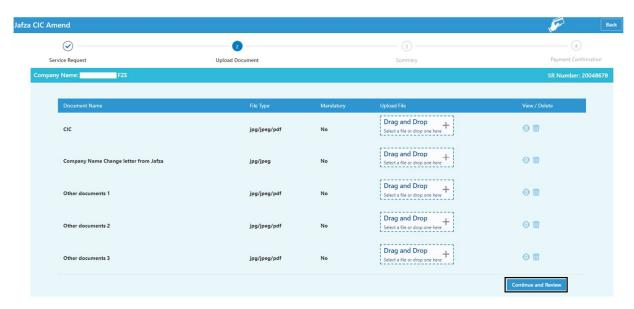


# Service Provider - CIC Amend

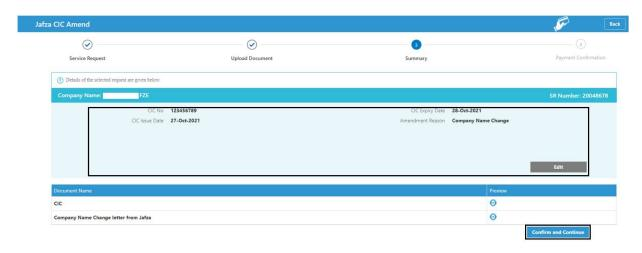
6. Amend the required details and click Save and Continue



7. Upload the required Documents and click Continue and Review

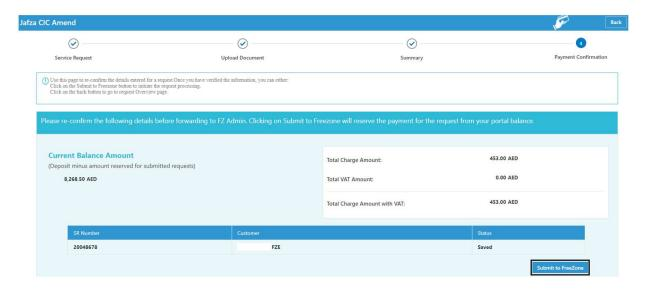


8. Review the details and click Confirm and Continue



# Service Provider - CIC Amend

#### 9. Click **Submit to FreeZone**



The below confirmation will be displayed



