

DP World Manage Trade+ DDO/DNOC Track User's Manual

Copyright Information

Copyright © 2025 by Dubai Trade. All rights reserved. This document and all associated attachments mentioned therein are the intellectual property of Dubai Trade. This document shall be used only by persons authorized by DUBAI TRADE, for the purpose of carrying out their obligations under a specific contract with DUBAI TRADE. Unauthorized copying, printing, disclosure to third party and transmission of this document to any other destination by any media will constitute an unlawful act, attracting appropriate legal actions.

Control Document Notification

This is a controlled document. Unauthorized access, copying, replication and usage for a purpose other than for which this is intended are prohibited. This document is being maintained on electronic media. Any hard copies of it are uncontrolled and may not be the latest version. Ascertain the latest version available with DUBAI TRADE.



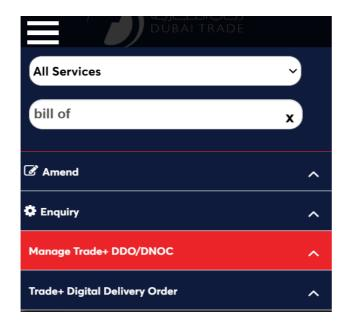
DOCUMENT DETAILS

Document Name	Manage Trade+ DDO/DNOC – Track
Project Name	Digital Delivery Order
Business Unit	Dubai Trade
Author(s)	DT Training Dept.
Last Updated Date	4 th Feb, 2025
Current Version	1.0

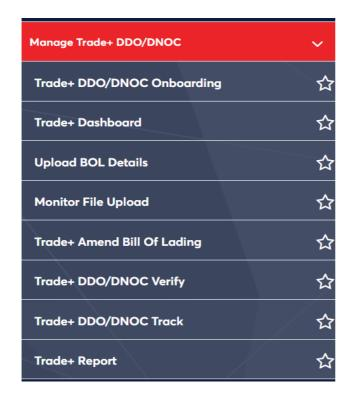
This service enables Shipping Agents to view BOL Details, Requesting Party Details, B/L Party Details, DO Party Details, Uploaded documents, BOL Invoice details and invoice copy and view/print payment confirmation slip.

Navigation:

- 1. Login to **Dubai Trade**
- 2. Go to the Services Menu
- 3. Click on Manage Trade+ DDO/DNOC

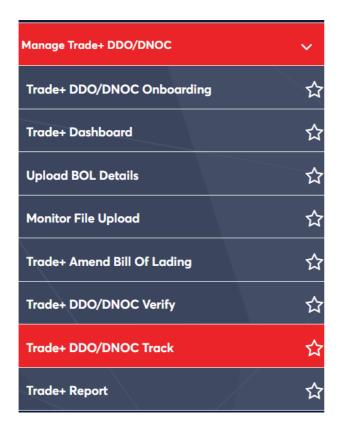


The below e-Services will be available

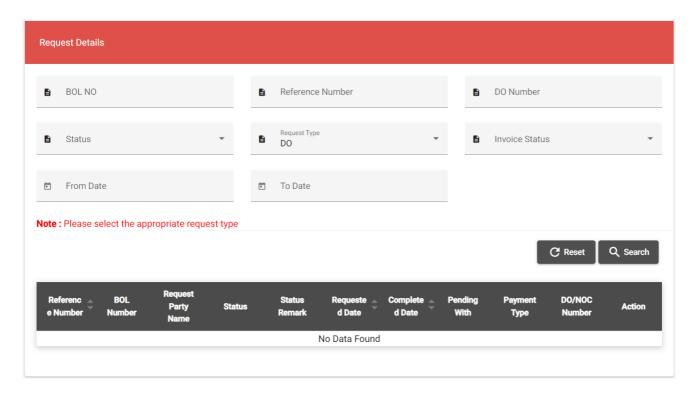


Procedure:

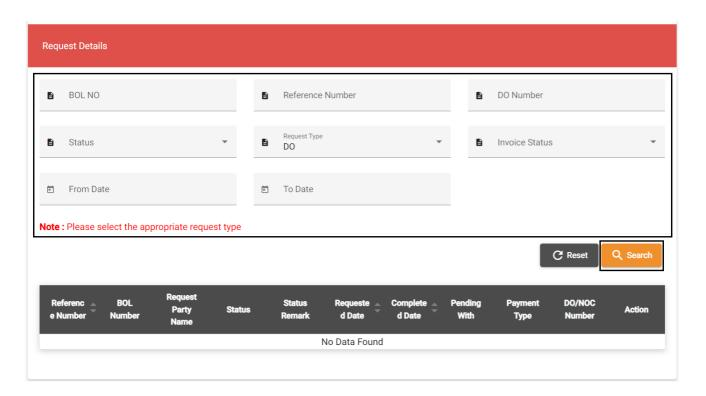
1. Click Trade+ DDO/DNOC Track



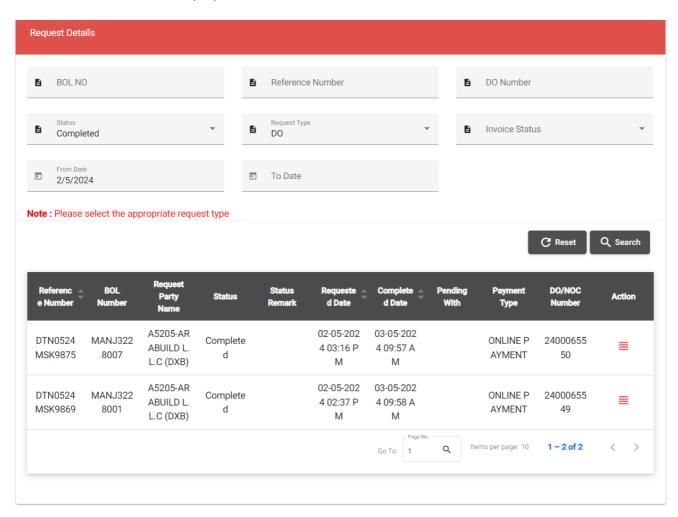
The below screen will be displayed



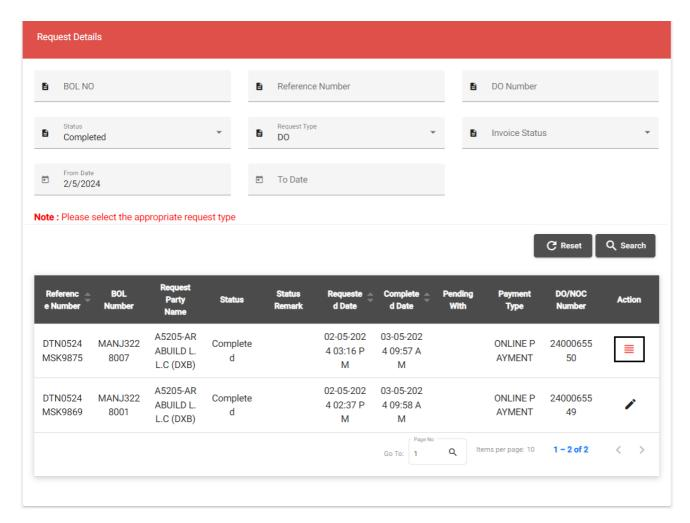
2. Enter any of the search criteria then click **Search**



The below screen will be displayed



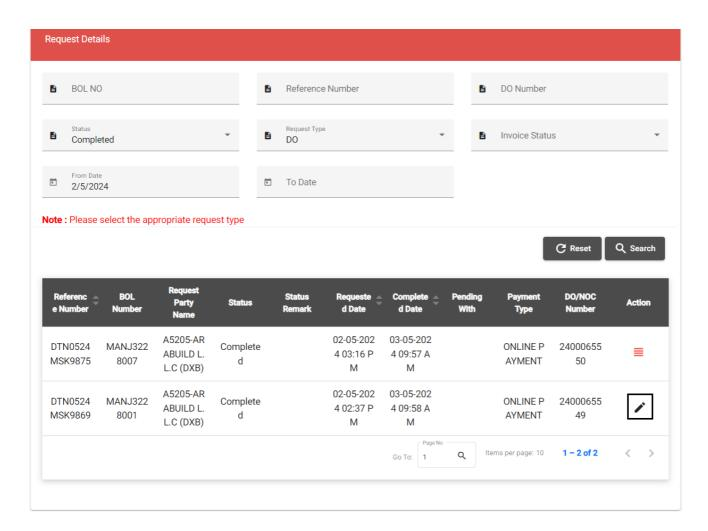
3. Click to view the DDO details



The below options are available



4. Click to edit the DDO details



The below options will be available



